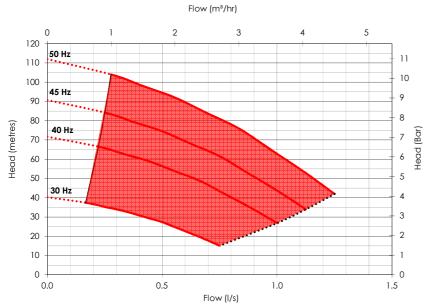
WX1-3100-1250-AB.A

Product Description

Dutypoint Systems ScubaTANK - Combined WRAS Approved storage tank with Category 5 type 'AB' air gap and variable speed single pump booster set package. Free-standing unit comprising an insulated tank with approximately 1250 litres actual storage, stainless steel multistage submersible pump, inverter drive smart tank level control system and common fault VFC. High level alarm is included within the common fault VFC as standard. Unit also includes isolation and non-return valve and pressure vessel and a 0.75 Inch high flow failsafe close motorised inlet ball valve.

WRAS	WRAS Approved, All ScubaTANKs in the range have full WRAS			
×	approval. (WRAS Approval Number 2003810)			
2	Live tank level display			
Systen	 Common fault volt free contact, which includes alerts from pump fault, low water level and high water level. 			
Control System	Ability to adjust tank usage volume via the controller keypad			
	Anti-Seize technology which rotates all pumps during low or			
uc	zero usage and prevents the pumps from seizing up.			
Protection	Low Water Protection technology which deactivates the			
Prof	pumps if there is no water in the break tank, protecting against			
	dry running.			
	Remote Mounted Panel Variant .			
W	Provides wall mounting options with the Vessel supplied loose			
	for downstream installation.			
	Half Split Variant			
Variants	Enables to the ability to split the ScubaTANK in half. This			
Var	enables easy access for low door ways and tight spaces on			
	route to its final installation location.			
	*please refer to separate information sheets for further details on these variant options			
	r			

Set Performance





Specification



Inlet connection	3/4"	
Delivery connection	1.25"	
Max operating flow (per pump)	1.3 l/s	
Max operating pressure	10.2 bar	
Closed Valve pressure	11.0 bar	
Maximum system pressure Rating	10 bar	
Speed	Variable	
IP Rating	IP54	
Motor Power	1.5 kW	
Weight	ТВА	
Pressure Vessels N° x [Litres]	1 x [12]	

*For high temperature application please contact the office.



Document # DOC-11810

Revision: 1

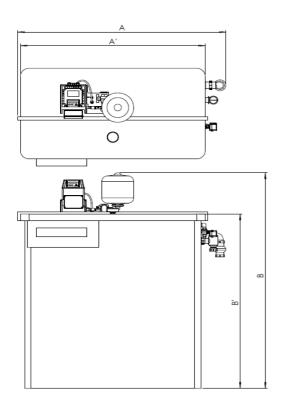
Electrical Data

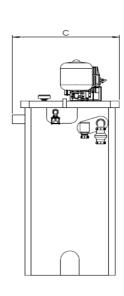
WX model Codes

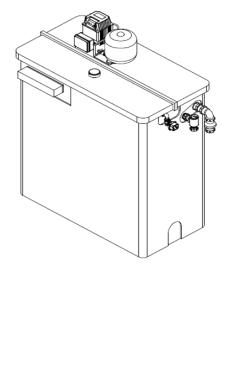
Voltage/Phase/Frequency	230/1/50
Operating speed range	30 - 50Hz
Per pump Current @ Full Load	9.8 A
Total Current @ Full Load	9.8 A

	WX1	-3100-1	250-	AB.A
Number of pumps	. I	Г I	Г I	
Pump size]]		
Tank Size (litres)				
Fluid Category				

Technical Drawing







Drawing dimensions

Dimension A	1348
Dimension A'	1160

Dimension B	1962
Dimension B'	1540
Dimension C	1225







